Creation: Day 5, Life in the Water and the Air

Now it was time to fill the water and the air, and God didn't just create a few creatures. He created a LOT of creatures! The Bible says that He wanted the waters to "swarm" with life. Some Bibles say God wanted the waters to be filled "abundantly" or "teem" with life. So He created fish, whales, and everything that lives and moves in the water plus all the birds of the air.

And God said, "Let the waters swarm with swarms of living creatures, and let birds fly above the earth across the expanse of the heavens."

So God created the great sea creatures and every living creature that moves, with which the waters swarm, according to their kinds, and every winged bird according to its kind. And God saw that it was good. Genesis 1:20-21

Follow these instructions to draw a picture representing Creation: Day 5, Life in the Water and the Air like the one shown below:

- Decide if you want to draw the right half of the picture or the left half of the picture and draw it in one of the first two grids. You can draw both if you'd like. Don't worry if you can't draw every detail. Just do your best and draw as much of the picture as you can.
- Now, using a blank grid, try drawing the whole picture.

WriteBonnieRose.com

					÷							
			Maren									
			(h)	ł	2ª							
					R							
				\Box								

				\sim	2				
				a for					
						للمرير			
					Æ	\searrow			
					R	$\overline{\langle}$			
				.)					

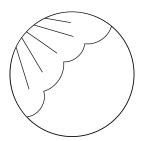
WriteBonnieRose.com

Identify the Image

1. Which picture represents "Creation: Day 3, Plants"? Circle it.





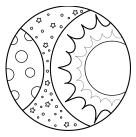


2. Which picture represents "Creation: Day 6, God Creates Land Animals"? Circle it.





3. Which picture represents "Creation: Day 5, Life in the Water and the Air"? Circle it.








4. Which picture represents "Creation: Day One, God Creates the Heavens and the Earth"? Circle it.



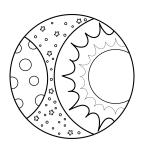




5. Which picture represents "Creation: Day 4, God Creates the Sun, Moon, and Stars"? Circle








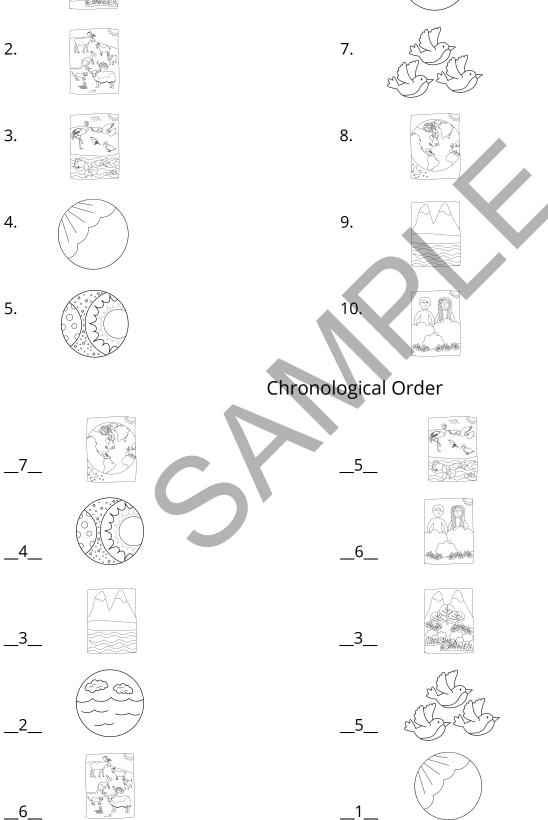
Chronological Order

Look at the pictures below. They each represent part of the Days of Creation. Put a number on the line next to each event to show the day they happened on.



Answer Key Identify the Image 6. 7. 4.

1.



WriteBonnieRose.com