

## Angel Visits Mary


Mary was going to marry Joseph. One day, an angel came and told her God was going to send His Son, the Savior He had promised, and she would be His mother. She asked how she could have this Baby when she wasn't married yet. The angel told her God would take care of it because nothing is impossible with God. Mary said she would obey and do as God asked.

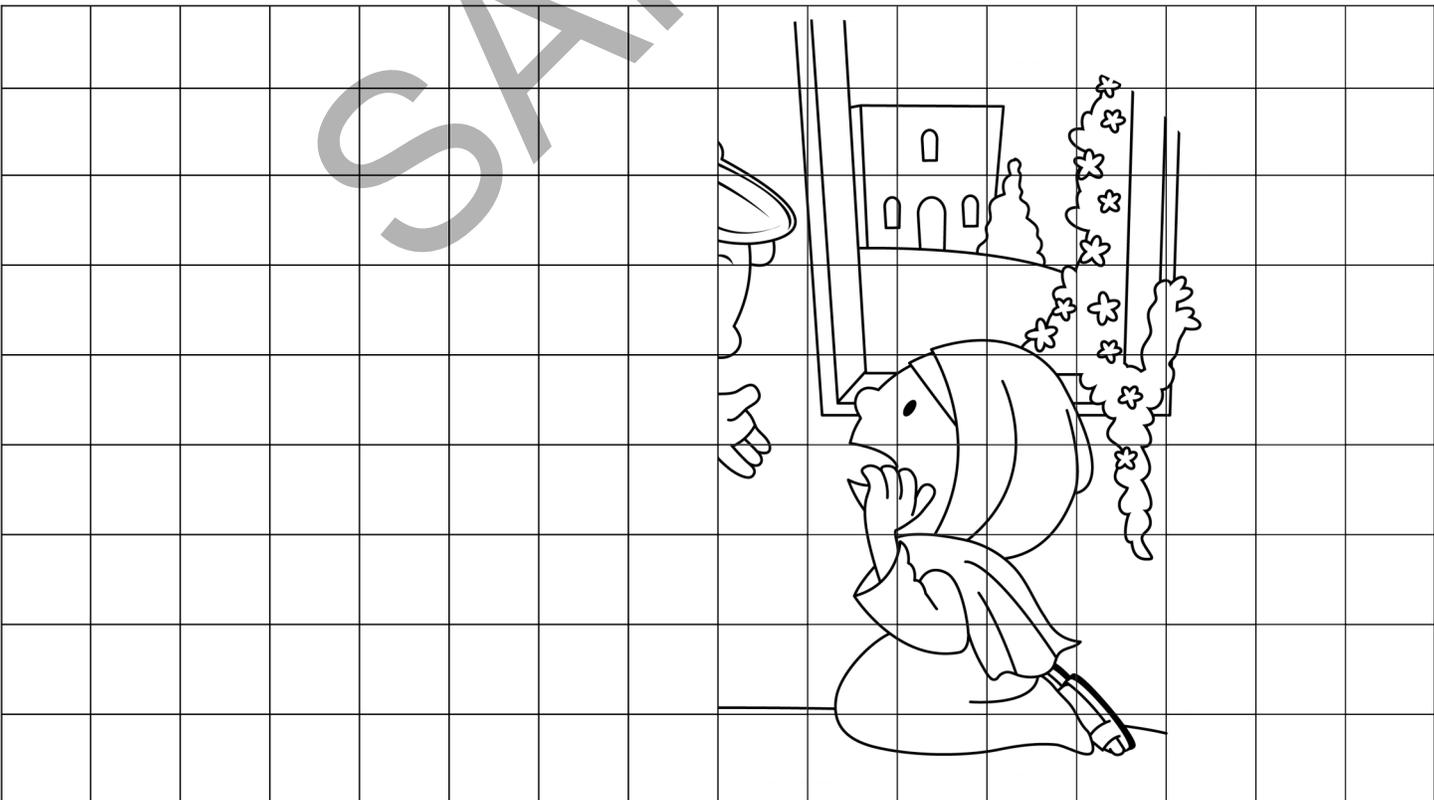

*And in the sixth month the angel Gabriel was sent from God unto a city of Galilee, named Nazareth, To a virgin espoused to a man whose name was Joseph, of the house of David; and the virgin's name was Mary. And the angel came in unto her, . . . And the angel said unto her, "Fear not, Mary: for thou hast found favour with God. And, behold, thou shalt conceive in thy womb, and bring forth a son, and shalt call his name Jesus. He shall be great, and shall be called the Son of the Highest: and the Lord God shall give unto him the throne of his father David: And he shall reign over the house of Jacob for ever; and of his kingdom there shall be no end."*

*Then said Mary unto the angel, "How shall this be, seeing I know not a man?" And the angel answered and said unto her, "The Holy Ghost shall come upon thee, and the power of the Highest shall overshadow thee: therefore also that holy thing which shall be born of thee shall be called the Son of God. For with God nothing shall be impossible." And Mary said, "Behold the handmaid of the Lord; be it unto me according to thy word." . . . Luke 1:26-28; 30-35; 37-38*

Follow these instructions to draw a picture representing the angel visiting Mary like the one shown below:



- Decide if you want to draw the right half of the picture or the left half of the picture and draw it in one of the first two grids. You can draw both if you'd like. Don't worry if you can't draw every detail. Just do your best and draw as much of the picture as you can.
- Now, using a blank grid from the back of the book, try drawing the whole picture.






# Identify the Image



1. Which picture represents "Traveling to Bethlehem"? Circle it.



2. Which picture represents "The Shepherds Tell Everyone About Baby Jesus"? Circle it.



3. Which picture represents "Shepherds Watched Their Flocks"? Circle it.



4. Which picture represents "Many Angels Appear and Sing"? Circle it.







5. Which picture represents "Angel Appears to Joseph"? Circle it.




# Chronological Order

Look at the pictures below. They each represent an event in the birth of Jesus. Put a number on the line next to each event to show the order they happened in.






SAMPLE



# Answer Key

## Identify the Image



## Chronological Order

